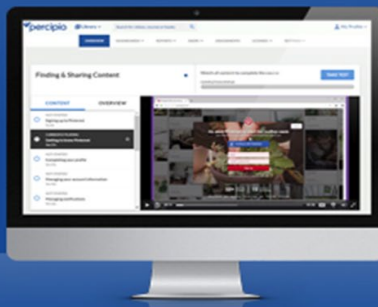


INTRODUCING Percipio



Access Percipio:

<https://umsystem.percipio.com/>

Percipio is our new learning state-of-the-art platform with engaging content, curated into 700+ subject channels and learning journeys.

Percipio Introduction Video
(4:01)

[Watch the short video](#) to learn how to begin using Percipio.

Percipio Features

- Ease of use – a modern, simple, intuitive design
- Curated learning channels such as customer service, performance, and management topics
- Watch, Read, Listen, & Practice professional development learning options to meet your needs

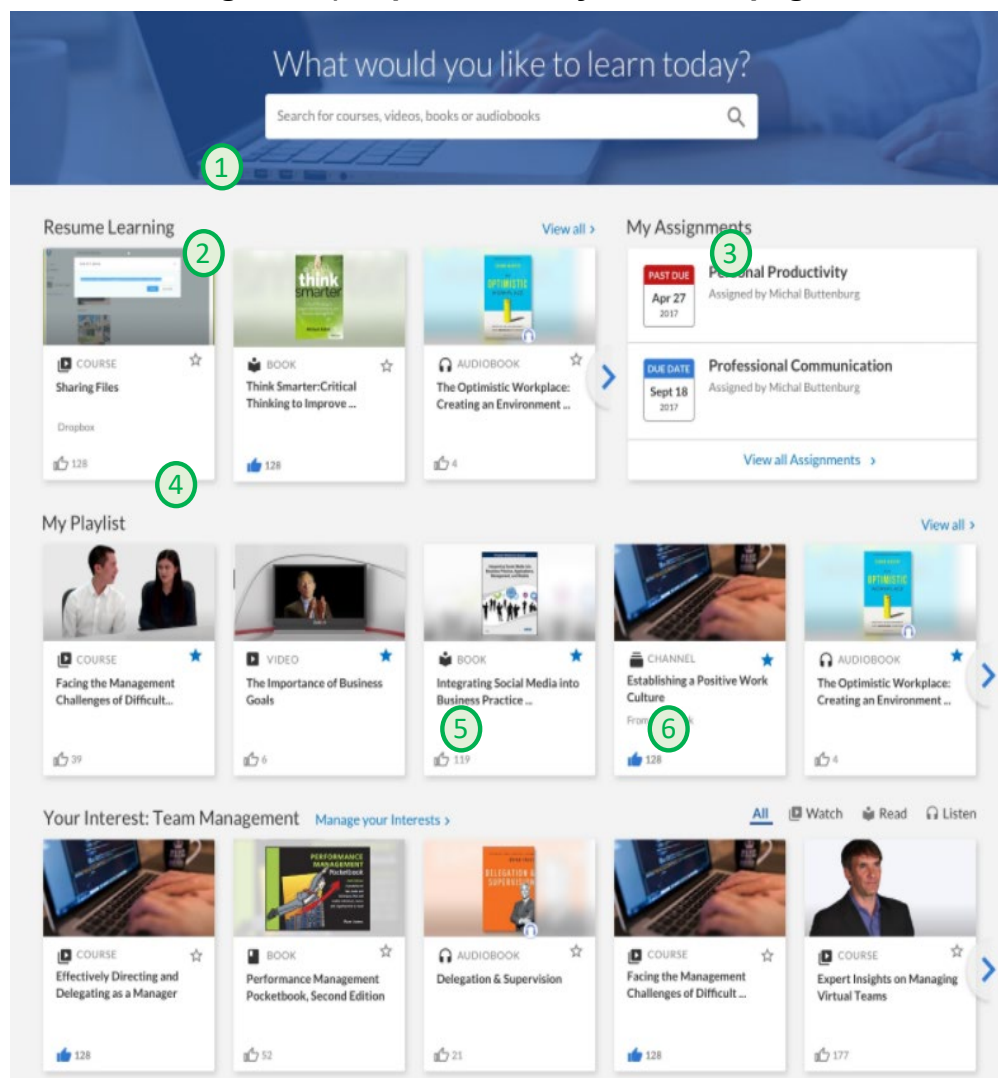
When you first access the site, you will have the opportunity to select areas and subjects of interest (such as customer service, performance, and management) to personalize your home page.



[Percipio Introduction Video](#)

Review the main elements of the Percipio homepage:

1. Find topics by quickly using the **Search bar**.
2. Pick up where you left off by reviewing the **Resume Learning** section.
3. Keep track of what you need to do in **My Assignments**.
4. See content you've set aside under the **My Playlist** section.
5. Explore recommended content based on your interests in the **Your Interests** sections.
6. Filter content by modality by clicking **Watch, Read, or Listen**.

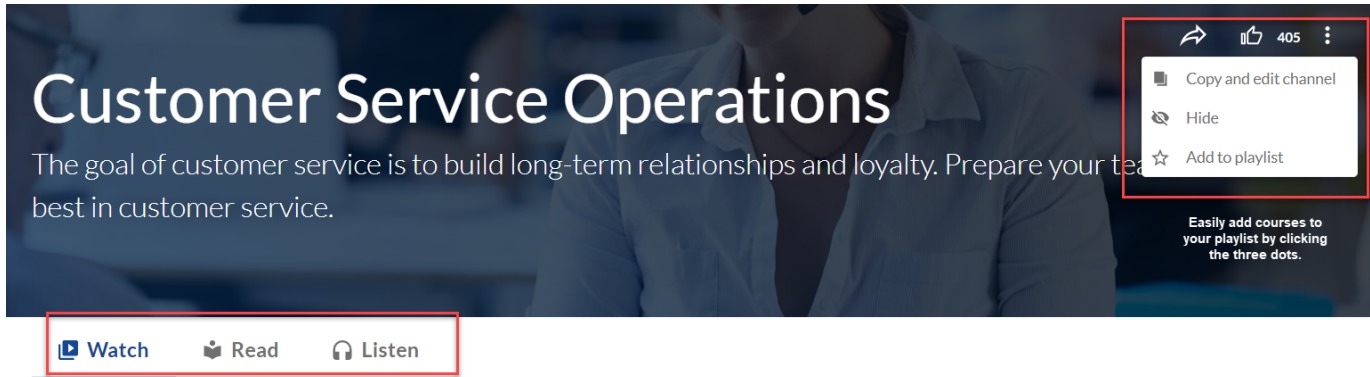




Watch - Read - Listen - Practice

Choosing how to learn is one of the best parts of Percipio. You have the option to **Watch**, **Read**, or **Listen** to a full range of videos, books, and audiobooks. Then you can **Practice** your new skills.

It's simple and easy to explore the different modalities of content. When you are looking at a Channel or a list of search results, click the **Watch**, **Read** or **Listen** icons to either view videos, read books, or listen to audiobooks.



Discover Training Content

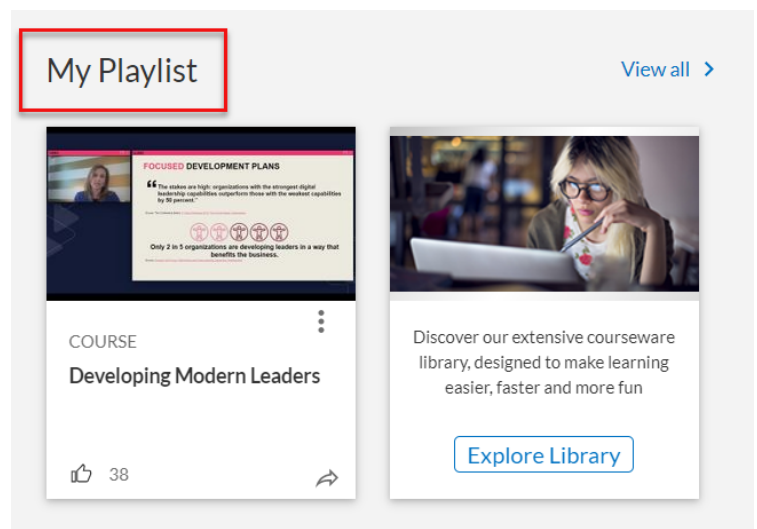
With Percipio you can:

- Discover content quickly from your Percipio home page through an intuitive search
- View content channels with learning resources organized by competencies and topics
- Save your favorite content to a personal Playlist
- Track your activity in Percipio to help assess your learning progress
- Access content anytime, anywhere through your mobile device

Explore the library: Browse the content library and certification training offerings.

Search Percipio: Use keywords to find content available in different channels and topics.

Percipio home page: See what content is trending across Percipio, resume learning you've already started, and view recommendations based on your selected skill areas of interest.



Compliance Training Assignments

Compliance training assignments are accessed directly from your Percipio home page.

The screenshot shows the Percipio home page with three numbered callouts: 1. A notification bar at the top stating 'You have 1 past due compliance assignment' with a link 'Go to compliance now.' and a red '1' badge. 2. A 'My Assignments' section with a 'Launch Compliance Training' button and a 'View Compliance' link. 3. A 'Resume Learning' section with a 'View all' link and a list of course cards including 'Percipio Integration with Learning Ecosystems', 'Percipio: An Overview', 'Percipio Roadmap', 'Leveraging the Power of Analogical Thinking', and 'Using Performance Appraisals to Advance Your...'. Each card has a 'COURSE' label and a three-dot menu icon.

1. **Past due assignments will display at the top.**
2. Click **View Compliance** to access and complete required training
3. Click **Resume Learning** to pick up where you left off

The screenshot shows the 'Percipio Compliance' page. At the top, there is a header with 'Return to Learning' and a language/user dropdown. Below the header, a paragraph explains the importance of compliance training. A section titled 'Required Compliance Assignments (1)' contains a card for 'Web-based Training' with the subtopic 'Electronic Data Protection'. The card has a 'PAST DUE' badge and a due date of 'May 24, 2021'. A red arrow points to the shield icon on the card. To the right of the card, there is a checkbox labeled 'Enable Compliance Accessibility'.

Click on the icon to begin the launch the training.

Manage Your Learning

Percipio offers several ways to access your learning content and resources

Compliance: Mandatory content with a specified completion date assigned to you by Office of Human Resources

Activity: Displays all content you have started or completed allowing you to access a certificate of completion is needed

Digital Badges: Display all badges you have successfully earned


Playlist: An at-a-glance way for you to access your favorite content


Skills: Personalized recommendations based on areas and subjects of skills you chose to develop


Assignments
Compliance
Activity
Digital Badges
Playlist
Skills
Account Information
Help
Log Out

Percipio Technical Support


Click on the **Help** link displayed above in your user navigation bar to explore settings. The following options will be display for additional assistance and support.




HR Service Center
hrservicecenter@umsystem.edu

 573-882-2146
[More info](#)



Get started
 It's easy. We'll help you set up your site, add your users, and customize your library.
[Get started](#)



Knowledge Base
 Complete documentation with guides and recommendations designed to help you get the most out of Percipio.
[Knowledge Base](#)



What's new?
 We're always releasing new features and enhancements for Percipio. Be sure to see what's new!
[See what's new](#)

System Requirements

- Review Percipio's system requirements in Get Started link above to verify browser and OS settings if needed
- Browser options: Most recent version of Google Chrome, Firefox, or Safari Internet connection with 500+ Kbps
- For all browsers, the minimum supported screen resolution is 1024x768

If you have questions or need support with our online learning platform, reach out to the **HR Service Center at (573) 882-2146, toll-free at (800) 488-5288** or via email at hrservicecenter@umsystem.edu.